

Instructions on how to Terminate N Type Connector.

For 400 Series Coax

Version 1.0



JDTECK INCDUNS # 005013494

215 Celebration Place, Suite 190 Kissimmee FL 34747

Email: sales@jdteck.com
Tel: 321-939-3816
Fax: 321-939-3819

















































Use small scissors to trim off excess braid pass the kink.





Crimp should look like this. Pull on connector to be sure.



Slide up heat shrink and apply heat. Joint Complete!